

A wide range of products and and commercial heating need Pricing is competitive

Model

Number

No. of

Sections

constructed and tested

in accordance with

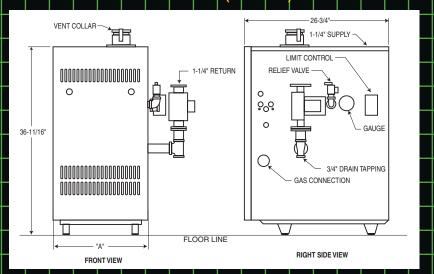


Fig. 1

"A" (In.)

Efficiency Dimension

Vent

(In.)

Diameter Content

Water

(Gals.)





MEA 83-01-E

			(BTU/hr)		(%)				
BWF061	3	61,000	51,000	44,000	83.3	14-1/4	3	3.2	282
BWF095	4	95,000	78,000	68,000	83.1	17-1/2	3	4.0	332
BWF128	5	128,000	106,000	92,000	82.8	20-3/4	3	4.7	382
BWF162	6	162,000	134,000	117,000	82.5	24	3	5.5	432
BWF195	7	195,000	161,000	140,000	82.3	27-1/4	4	6.3	482
BWF229	8	229,000	189,000	164,000	82.0	30-1/2	4	7.0	532
Неа	it Excha	nger	<ol> <li>Altitudes above 2,000 ftratings should be reduced at a rate of 4% for each 1,000 ft. above sea level (U.S.A. only), in Canada, boilers are certified for altitudes up to 2,000 feet only.</li> <li>Please specify fuel (natural gas or LPG).</li> </ol>						

Natural or LP Gas

IBR Net

Rating (BTU/hr)

D.O.E.

Heating

Input

(BTU/HR) Capacity

Annual

AFUE

Please specify fuel (natural gas or LPG).
 Specifications and dimensions are subject to change without notice.

**ROWN Boiler Co.** 

Since 1949, homeowners have depended on us

Phone: (215) 535-8900 Fax: (215) 535-9736 Visit us on the web: www.crownboiler.com

for quality, value and service

3633 I Street, P.O. Box 14818

Philadelphia, PA 19134

The Bali has special venting requirements. ASME Section IV standard Consult the installation manual at your distributor before purchasing.

CROWN heating products are well made and designed for years of trouble free service. But if unexpected breakdowns should occur, you may find dealer service calls and parts can be costly. So...

### Consider these benefits of CROWN's Extended Warranties


- You are fully covered for the cost of both parts and labor on qualified repairs to your CROWN heating product for your choice of Five or Ten full years after installation.
- There are no deductibles to pay, and no limit on the number or cost of repairs.
- E The repairs can be performed by your installing contractor, the same company that you chose to perform the original installation and to provide your routine maintenance.
- If a problem occurs during the coverage period, just call your contractor; he'll take it from there.
- Coverage can be transferred if your home is sold, which will add to your home's sales value.

**AVAILABLE FROM** 

# Long term healthcare for your CROWN heating products

Shipping Weight

(Approx.)



Through-the-wall venting or where the chimney

• CROWN

# 

Higher efficiency Lifetime guarantee on burners and heat exchanger Induced draft saves energy **Electronic ignition** Latest in controls and safety features Gas valve and relays mounted inside the jacket **Designed for installation on combustible floors** Fully assembled and tested before shipment

BA-10/03 (15M) PN980527-R2

# **Gas-fired** hot water boiler

for homes without chimneys cannot be used

# CROWN's Commitment

has all these features for optimum

Bali gas-fired, hot water boilers from CROWN meet the challenge of providing higher efficiency than many standard boilers for homes where the chimney cannot be used.

An integral draft fan system designed into the Bali permits venting directly through a wall. An optional Category I Vent Kit permits the installation of the Bali into some chimneys that are too small to vent an atmospheric boiler of the same input. Rugged cast iron heat exchanger and stainless steel burners are backed by a lifetime limited warranty, and the simplicity of design and reliability ensures years of low maintenance operation.

The Bali is available in six sizes, from 61,000 to 229,000 BTU input to serve both small and large homes and businesses. The attractive and durable two-tone, powder coated jacket encloses most of the controls and wiring for a sleeker appearance, and it can be installed on any non-carpeted combustible surface. The Bali meets all national standards, and the heat exchanger meets the specifications of the American Society of Mechanical Engineers.


The Bali is among a new series of designs that CROWN engineers have created for ease of use, constructed for long life, convenient to install and service, and engineered to provide the most value for each energy dollar. That's CROWN's commitment to quality.

### **For performance**

- Cast iron heat exchanger with a lifetime limited warranty
- Stainless steel burners with a lifetime limited warranty
- Integral fan for side-wall venting
- C Optional Category I Vent Kit
- Reliable Honeywell controls
- Appliance quality, powder-coated jacket
- Fiber-glass insulation to minimize wasteful heat loss
- High performance circulator
- Circulator isolation flanges for more convenient service
- Temperature/pressure gauge
- ☑ Drain valve

...add a CROWN domestic water heater powered by the same fuel efficient CROWN boiler that heats your home





Sizes from 26 to 119 gallons





Space-saving, 40-gallon horizontal Mega-Stor can be stacked under a CROWN boiler for an even smaller footprint

# for optimum performance and safety

### For Safety:

- Can be installed directly on non-carpeted combustible floors
- Fully assembled ready for installation
- Factory tested for flame quality, leakage, control system operation and overall performance
- Reliable electronic ignition for fuel efficiency
- Pressure switch detects venting problems
- Rollout switch detects heat exchanger blockage
- ASME relief valve (set at 30 psi.)



Porcelain enamel tank and coi

Convenient access cap
 Adjustable temperature control
 Sizes from 40 to 100 gallons

